Pedestrian Barrier





Asset protection starts with your people.

Your most important barrier is the one separating your workforce from the four-ton forklift careening across your warehouse floor. Our fully modular system keeps your people safe and your business protected—with the most advanced protective system ever designed.

Energy Absorbing Impacts are directed along the rails & into the concrete

Complete Protection Post and rail system protects the entire area

Modular Design Accommodates any space, regardless of size

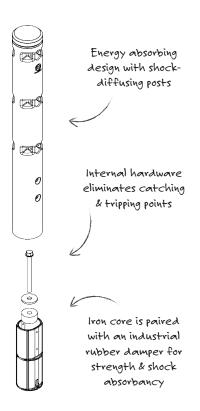




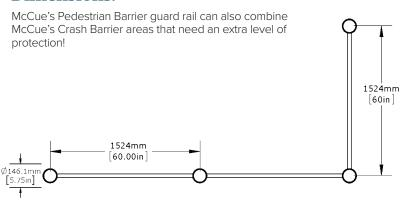
Pedestrian Barrier

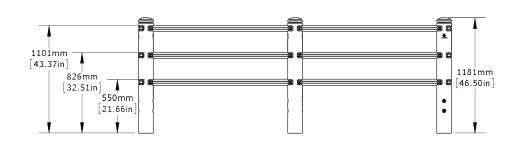


How it works:



Dimensions:





Pedestrian Barrier Mid Post

17AK601

Materials: HDPE shell Mid Post, Ductile Iron core, rubber damper, anchor kit

Pedestrian Barrier Corner Post

17AK602

Materials: HDPE shell Corner Post, Ductile Iron core, rubber damper, anchor kit

Pedestrian Barrier End Post

17AK600

Materials: HDPE shell End Post, Ductile Iron core, rubber damper, anchor kit

Pedestrian Rail

17AK003-307

Material: Polyolefin, 58" (1.5 m) length



